

### ARTELIER


Showroom: Str. Vintila Voda, Nr. 2, Sect 3, Bucuresti

# FLOS

new products - first quarter 2018

ARRANGEMENTS AND OVERLAP LAMPS

### ARRANGEMENTS, Michael Anastassiades 2017



I have always been fascinated with the parallel that exists between Lighting and Jewelry. Starting from the simple fact of how each piece relates to the human scale: one is designed to be worn on the body whereas the other is made to decorate the space someone occupies. I'm challenged in how the delicate nature of something small can be translated spatially and still manage to retain its preciousness in the way materials are presented. It is no coincidence that the word 'pendant' has a double meaning. Existing both as a piece of jewelry that hangs from a chain worn round the neck, and a light designed to hang from the ceiling. Arrangements is a modular system of geometric light elements that could be combined in different ways, creating multiple compositions into individual chandeliers. Each unit simply attaches onto the previous one as if resting, balancing perfectly as part of a chain.


Michael Anastassiades

<u>Material</u>: alluminium <u>Finish</u>: painted matt black <u>Lighting source</u>: integrated LED

Λ

		$\sim$	0	$\bigcirc$	$\bigcirc$	$\diamond$	$\diamond$	$\bigcirc$	$\bigcirc$
DESCRIPTION	Arrangements								
	LINE	BROKEN LINE	ROUND S	ROUND M	ROUND L	SQUARE S	SQUARE L	DROP UP	DROP DOWN



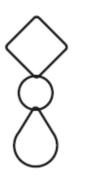




## 1. CHOOSE THE LIGHT ELEMENTS

$$--\!\!\wedge\circ\!\!\circ\!\!\diamond\!\!\diamond\!\!\diamond\!\!\diamond\!\!\diamond\!\!\diamond$$

### 2.compose your chandelier



		code
1x	Arrangements SQUARE L	F0409030
<b>1x</b>	Arrangements ROUND S	F0406030
1x	Arrangements DROP UP	F0414030

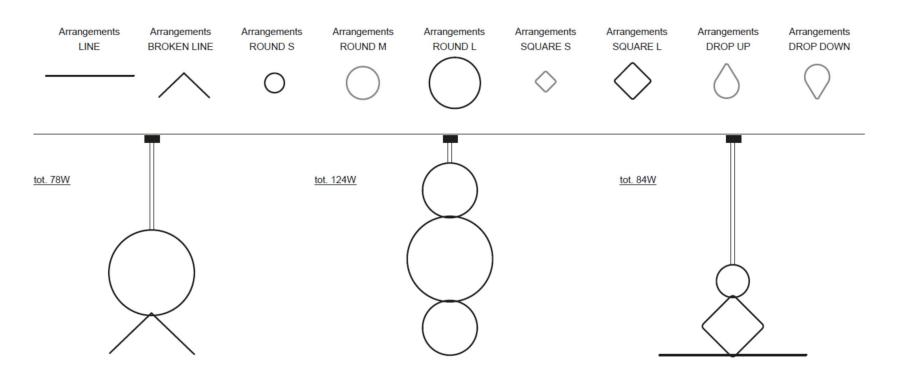
 $3\,.$  calculate the wattage and pick up the ceiling rose





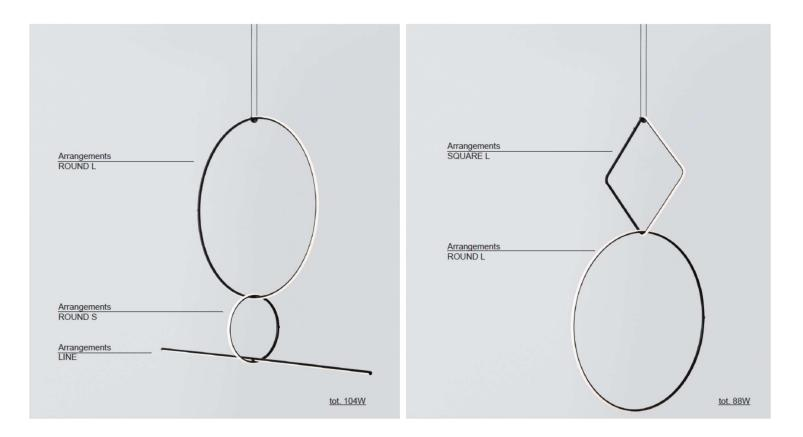
### ARRANGEMENTS, Michael Anastassiades 2017

examples of configurations (BIG ROSE)



#### ARRANGEMENTS, Michael Anastassiades 2017


examples of configurations (BIG ROSE)













# COCOON 1960 - 2017

The Cocoon, originally used by the US Army as a protective material for packaging, belongs to Flos identity since the beginning of its history in 1960, when this special resin gave birth to several iconic pieces designed by Achille and Pier Giacomo Castiglioni and Tobia Scarpa.

At Euroluce 2017, Michael Anastassiades has presented new ranges of lights created with the use of Cocoon, a special liquid resin sprayed on a steel structure to determine the shape of the lamp.

It is almost unimaginable to think of the space that exists around two perpendicular planes. Overlap consists of by two interlocking rings that intersect at right angles. When I first came across the cocoon wrapping technique that has been used by Flos to create so many historic designs, it was the perfect opportunity to define such a space. In this piece it is beautiful to see the rings try and push through the membrane. Yet what remains hidden and undefined, is the space where they interlock, leaving the imagination to complete the geometry.

Michael Anastassiades

Materials: Cocoon, steel, brass

